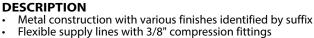


Buy it for looks. Buy it for life.®

Specifications



Includes pop-up waste assembly

Includes optional 3 hole deck plate (escutcheon)

OPERATION

Lever style handle

Temperature controlled by 100° arc of handle travel

EI OW

 Water usage is limited to these maximum flow rates as indicated by the corresponding product markings

° 1.2 gpm max (4.5L/min) at 60 psi ° 1.5 gpm max (5.7L/min) at 60 psi

CARTRIDGE

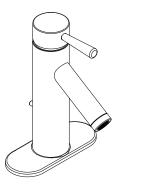
1255™ Duralast™ cartridge for single handle faucets

STANDARDS

- Certified to NSF 61/9 & 372
- Products marked with 1.2 gpm are compliant with California water efficiency regulations
- Complies with California Proposition 65 and with the Federal Safe Drinking Water Act
- ADA for lever handle

WARRANTY

- Limited lifetime warranty against leaks, drips and finish defects to the original consumer purchaser
- 5 year warranty if used in commercial installations

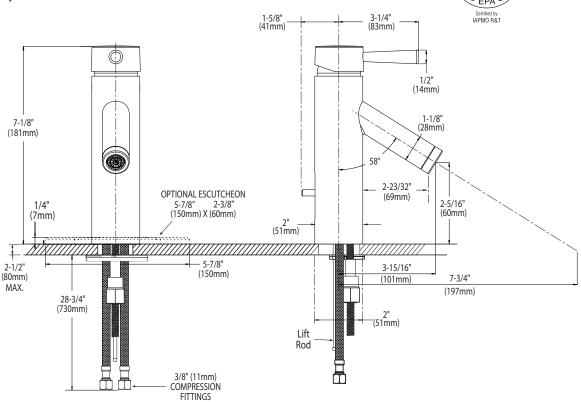




LEVEL™ Single-Handle Lavatory Faucet

Models: L84713 series

NOTE: THIS FAUCET IS DESIGNED TO BE INSTALLED THRU 1 HOLE, 1-1/4" MIN. DIA.



CRITICAL DIMENSIONS

(DO NOT SCALE)

FOR MORE INFORMATION CALL: 1-800-BUY-MOEN www.moen.com

0531/2016 SPC14714 50000245009 Released 01