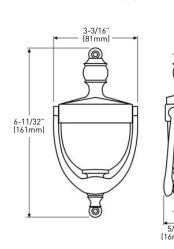
RESIDENTIAL HARDWARE

DOOR KNOCKERS & MAIL SLOTS

5-13/16" C-C (148mm)







SURFACE MOUNT DOOR KNOCKER

• ZINC DIE-CAST CONSTRUCTION

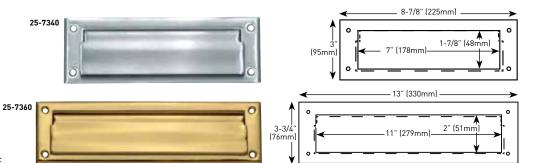
MAIL SLOT

• ALUMINUM CONSTRUCTION


• INTERLOCKING FLAP AND FRAME • SPRING LOADED EXTERIOR PLATE • MATCHING FINISH INTERIOR PLATE

• COMPLETE WITH MOUNTING SCREWS

	PKG	C3 POLISHED BRASS	C5 ANTIQUE BRASS	C10B OIL RUBBED BRONZE	C15 SATIN NICKEL	C17A ANTIQUE NICKEL	C19 MATTE BLACK	C26D SATIN CHROME	CASE PACK
81mm x 161mm (3-3/16" x 6-11/32")	С	25-D4809B	25-D4809AB	25-D48090RB	25-D4809SN	25-D4809AN	25-D4809BLK	25-D4809SC	10
C = CARDED									



	PKG	C3 POLISHED BRASS	C32D Satin Stainless Steel	CASE PACK
OPENING 48mm x 178mm (1-7/8" x 7") OVERALL 76mm x 225mm (3" x 8-7/8")	PB	25-7340PB	25-7340SS	10
OPENING 51mm x 279mm (2" x 11") OVERALL 95mm x 330mm (3-3/4" x 13")	PB	25-7360PB	25-7360SS	10



25-509S

25-609S

METAL SLEEVE INSERT

- STEEL CONSTRUCTION
 FOR MODELS 25-7340 & 25-7360 ONLY
- FOR 44mm (1-3/4)

4") HOLLOW CORE D				
	PKG	STEEL	CASE PACK	
x 189mm W x 44mm D W x 1-3/4" D) LY	РВ	25-509S	10	
x 289mm W x 44mm D				

1-7/8"

·12-3/16" (312mm) C-C

11-7/16" (291mm)

	PKG	STEEL	CASE PACK	
OPENING 56mm H x 189mm W x 44mm D (2-1/8" H x 7-7/16" W x 1-3/4" D) USED FOR 25-7340 ONLY	PB	25-509S	10	
OPENING 67mm H x 289mm W x 44mm D (2-5/8" H x 11-13/16" W x 1-3/4" D) USED FOR 25-7360 ONLY	РВ	25-609S	10	
PB = POLY BAGGED WITH HEADER CARD				

2-23/32" (69mm)